



Ideal for: Residential, reception, hotels and restaurants

With many different options, Lily is a versatile solution suitable for various applications.





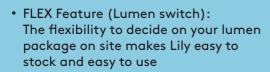








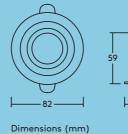


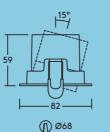


- IP44 downlight with 38° or 60° beam angle
- Optional accessory to boost to IP65 from below
- Suitable for covering directly with insulation materials
- Direct replacement for 35W and 50W halogen downlights
- Product height of only 59 mm: fits various ceiling types

- Suitable for use with phase-cut dimmer switches
- Save time with easy, tool-free installation
- Press fit terminal enables convenient loop in and loop out
- A full assortment of bezel and can accessories make Lily super versatile and easy to convert to pendant or surface mount
- JUST: adapt on-site to an emergency version using the Just Emergency PLUG&PLAY kit







## Electrical class Ambient operating temperature -20 to +40 °C IP44 (from below), IP20 (from above); with optional IP65 trim: IP65 (from below), IP20 (from above) Installation / Mounting Mounting Lily downlight can be installed into a wide range of ceiling types. Mineral wool insulation can be placed directly over the top of the fitting.

Specification

Material / Finish	
Body	Aluminium heat sink, powder coated
Bezel trim	Aluminium, powder coated
Lens	PC

Light source information	ı
Colour temperature	3000 K and 4000 K
Lumen	600lm (6W)
	850 ml (8.5W)
Efficiency	up to 100 lm/W
Lifetime	50 000 hours (@L80, Ta 25°C)
MacAdam (Initial)	3
CRI	≥90

## Ordering guide

Complete product – light engine plus round white adjustable trim included	SAP Code
LILY LED SPOT IP44 38° 68 850 930 ADJ WH*	96632290
LILY LED SPOT IP44 38° 68 850 940 ADJ WH*	96632291
Accessories – Light engines	
LILY LED SPOT IP44 24° 68 850 930 **	96633278
LILY LED SPOT IP44 24° 68 850 940 **	96633279
LILY LED SPOT IP44 38° 68 850 930 **	96633284
LILY LED SPOT IP44 38° 68 850 940 **	96633285
LILY LED SPOT IP44 60° 68 850 930 **	96633290
LILY LED SPOT IP44 60° 68 850 940 **	96633291
Accessories	
Just E3 PLUG&PLAY Kit SelfTest LiFePO4	96634428
Just E3 PLUG&PLAY Kit ManualTest LiFePO4	96635766

white	black	silver
96632298	96632302	96632303
96632300	96632304	96632305
96632301		
96633292	96633293	
	96632298 96632300 96632301	96632298 96632302 96632300 96632304

<sup>\*</sup>Complete product including trim, phase cut dimmable driver and loop in loop out connectors.

WH: white; BLK: black; SIL: silver































<sup>\*\*</sup>Light Engine including phase cut dimmable driver and loop in loop out connectors. Choose either a bezel trim or a pendant can to complete the product of your choice.